

### **Table of contents**

- 1. Key Messages & Highlights 9M 2022 and recent developments
- 2. Results H1 2022
- 3. LifeCentral
- 4. Financing & Valuations
- 5. Management Agenda

Appendices



### **Key Messages Wereldhave N.V. 9M 2022**

- Direct result per share outlook 2022 lifted to € 1.60-1.65 from previous € 1.55-1.65
- Strong operational results under volatile economic and capital market conditions
- Positive leasing spread on top of 100% pass-through of inflation
- Major step-up in pre-letting Full Service Center transformations
- Solid liquidity position following refinancing of Revolving Credit Facilities
- Continued recognition for ESG program 'A Better Tomorrow' from GRESB and EPRA
- Delivering 3 FSCs in H2 on track and on budget, despite macro uncertainties
- Helped by The Sage office concept, office park Berchem (Antwerp) occupancy risen to 92% from a low of 72%

# Highlights 9M 2022

	9M 2021	9M 2022	Change
Direct result per share (€)	1.47	1.24	(0.23)
Indirect result per share (€)	(7.17)	0.02	7.19
Total result per share (€)	(5.70)	1.26	6.96
	31 Dec 2021	30 Sep 2022	Change
EPRA NTA per share (€)	21.54	21.59	0.05
Net LTV	41.0%	42.4%	+1.4pp
NPS (Benelux)	+25	+24	-1
Proportion of mixed-use Benelux (in m²)	10.8%	12.2%	+1.4pp

# **Operations 9M 2022**

### New leasing contracts are closed above ERV

Country	# of Contracts¹)	Leasing Volume <sup>2)</sup>	MGR Uplift	vs ERV	Occupancy Rate
Belgium	59	9.6%	4.7%	13.5%	97.2%
Netherlands	137	17.5%	0.0%	5.6%	95.6%
France	13	9.6%	0.0%	(0.4%)	97.2%
Total	209	13.7%	1.6%	7.3%	96.4%

<sup>1)</sup> New leases and renewals; excluding other commercial activities such as temporary leases, pop-up contracts and COVID-related discounts 2) As % of the annualized contract rent excluding discounts (MGR)

## **FSC Transformation City-Center Tilburg completed**

Becoming 'The shopping destination' of the complete area with an optimal combination of retail, a broad variety of F&B, leisure and multiple services

- Grand opening on 24 November 2022
- Transformation comprised of:
  - Full re-build of the Emma Passage, incl. new C&A unit
  - Construction of new shopping street "Fredrikstraat Zuid"
  - Residential towers of 25k m<sup>2</sup> with middle to high segment
- On opening day, the new Emmapassage is fully let, up significantly from a pre-let rate at 62% in H1 2022
- After completing this final phase of the Tilburg City-Center transformation project, one of the Netherlands' largest recent inner-city projects, Wereldhave has delivered three Full Service Centers.













### Refinancing of Revolving Credit Facilities

- Wereldhave N.V. refinanced its 2017 syndicated Revolving Credit Facility ('RCF') with a new five year € 225m syndicated sustainability-linked RCF, pushing out the maturity to Q4 2027. The new facility features sustainability-linked key performance indicators.
- Wereldhave refinanced its secured € 80m Green RCF with ABN AMRO, originally maturing Q3 2024, with a new unsecured € 50m RCF maturing in Q4 2027.
- As a result, the loan book is fully unsecured and Wereldhave more than doubles the group's weighted average term of the (merely undrawn) revolving credit facilities, totaling € 385m, to 4.5 years.

# Wereldhave ranks best-in-class on ESG performance and reporting by leading rating agencies

Wereldhave recently received several awards for its ESG program 'A Better Tomorrow':

- Wereldhave ranks as number 1 in its peer group of listed Western European shopping center companies in the 2022 Global Real Estate Sustainability Benchmark (GRESB, the leading global ESG benchmark for real estate)
   With a score of 92/100, representing a 1-point increase from 2021, Wereldhave received a 5-star rating from GRESB for the ninth consecutive year
- Wereldhave also received its seventh Gold Award in the annual Sustainability Best Practices Recommendations from the European Public Real Estate Association (EPRA sBPR)
- Wereldhave has been recognized for leadership in corporate transparency and performance on climate change by CDP, securing a place on its annual 'A List'

### **Table of contents**

1. Key Messages & Highlights 9M 2022 and recent developments

### 2. Results H1 2022

- 3. LifeCentral
- 4. Financing & Valuations
- 5. Management Agenda

Appendices



# Highlights H1 2022

	H1 2021	H1 2022	Change
Direct result per share (€)	0.93	0.81	(0.12)
Indirect result per share (€)	(1.79)	0.03	1.82
Total result per share (€)	(0.86)	0.84	1.70
	FY 2021	H1 2022	Change
EPRA NTA per share (€)	21.54	21.16	(0.38)
Net LTV	41.0%	42.7%	+1.7pp
NPS (Benelux)	+25	+24	-1
Proportion of mixed-use Benelux (in m²)	10.8%	11.9%	+1.1pp

# Highlights H1 2022

Large NRI growth driven by strong leasing market and no Covid-19 impact

Net Rental Income (€ m)	H1 2021	H1 2022	Growth	LFL Growth
Belgium	19.8	23.3	17.6%	17.7%
Netherlands	26.1	27.1	3.7%	13.7%
Core Portfolio	45.9	50.4	9.7%	15.7%
France	13.2	3.7	(72.2%)	36.1%
Offices Belgium	2.4	1.9	(19.2%)	(19.2%)
Total	61.5	56.0	(8.9%)	15.0%

# **Operations H1 2022**

**Dutch leasing spreads positive for the first time since 2016** 

Country	# of Contracts¹)	Leasing Volume <sup>2)</sup>	MGR Uplift	vs ERV	Occupancy Rate
Belgium	46	8.2%	5.2%	13.8%	97.0%
Netherlands	81	10.0%	0.1%	3.5%	95.0%
Core Portfolio	127	9.2%	2.4%	7.2%	95.9%
France	11	8.5%	0.0%	(1.7%)	96.6%
Total	138	9.1%	2.3%	6.5%	95.9%

<sup>1)</sup> New leases and renewals; excluding other commercial activities such as temporary leases, pop-up contracts and COVID-related discounts 2) As % of the annualized contract rent excluding discounts (MGR)

# **Continued strong FSC performance**

KPI	Full Service Center	In Transformation	Shopping Center
# Assets	2	6	9
Mixed Use Percentage	19%	11%	11%
MGR Uplift	+7.0%	(4.7%)	+4.9%
MGR vs. ERV	+20.3%	+3.1%	+7.0%
NPS	+23	+23	+20
Direct Result	5.9%	5.9%	6.2%
Valuation Result	1.3%	0.1%	(0.1%)
Total Property Return <sup>1)</sup>	7.2%	6.0%	6.1%

### Footfall outperforming the market in our core markets

Footfall growth vs. same period 2019: Belgium H1 2022; %

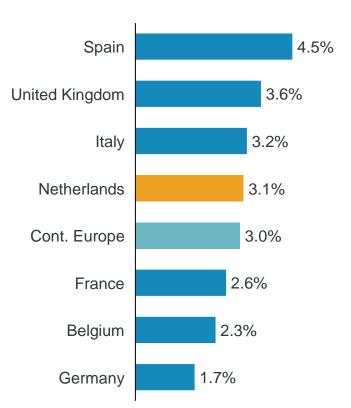


Footfall growth vs. same period 2019: Netherlands H1 2022; %

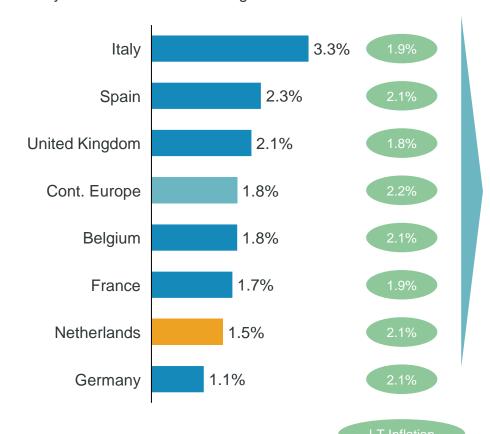


### **Dutch investment market conditions are attractive**

### Dutch GDP forecast above EU average... 2022 GDP Growth Forecast, as of April 2022



### ... and 10yr Dutch government bonds third lowest in EU 10-yr Gov. Bond Yields & Long-term Inflation estimate



The above average growth expectations, a relatively low interest rate of 2.0% and a Net Initial Yield of Wereldhave NL of 6.7% make an attractive investment case

### Dutch Consumer well protected against increasing rent levels

### Limited risks on debt side

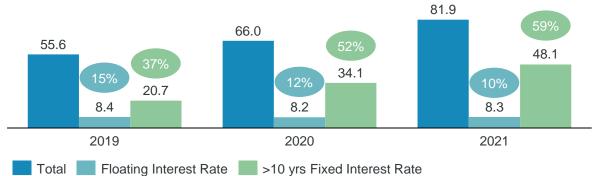
- Small part of households has floating mortgage debt
- Over 50% of households has more than 10 years interest maturity on its mortgage
- · Very limited consumer debt, only 2% of the Dutch households has difficulties with repaying consumer debt
- High savings quote protects consumer against high debt ratios

#### **Beneficial policies**

- All wages are indexed annually
- High government support for rising energy prices compensation

### New mortgages by fixed rate period

2019-2021; € Bn; %



#### **Savings Quote per Country**

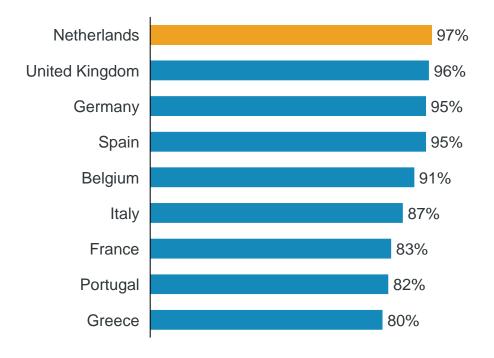
Household savings as % of disposable income



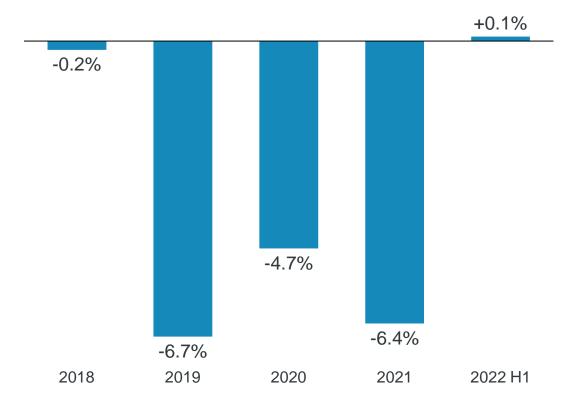
## The Netherlands have already absorbed a lot of online impact

### Dutch broadband penetration already highest in Europe...

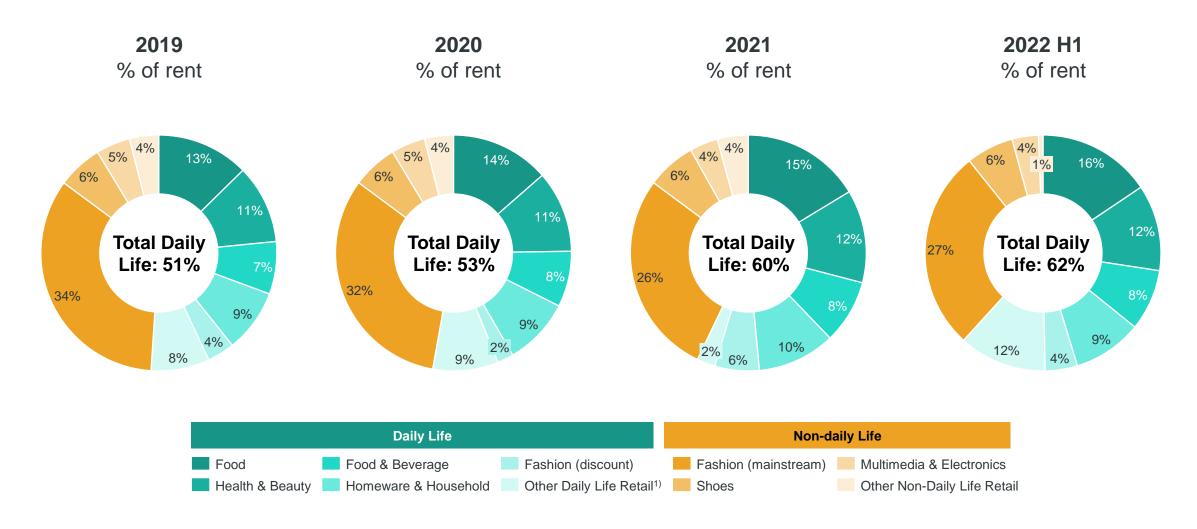
Share of households with broadband internet access, 2020



#### ... and this high penetration level has been reflected in the rent levels Wereldhave leasing spreads vs. old rent



# LifeCentral Strategy makes WH more resilient in an uncertain macro environment























KIABI

















# **Belgium: Strong leasing results**

- 46 retail deals signed 13.8% above ERV on average and 11 office deals, examples:
  - Belle-Île: Belchicken & Cup Pasta
  - Les Bastions: Intersport, Project X Paris, Calzedonia, Kiabi, Claire's
  - Nivelles: V.I.P Coiffure
  - Genk Shopping 1: Chick & Cheez, O'Tacos, Hairdis, Jack & Jones, Gong Cha
  - Package deals with new tenants: Chick & Cheez, Cup Pasta and Gong Cha
- Renewal package deal with Yves Rocher, Ici Paris XL and Célio
- Outperforming 2021 footfall with + 19.8%
- Occupancy for the shopping centers increased from 96.1% to 97.0%
- Occupancy for the offices increased from 68.8% to 77.2%
  - Driven by The Sage concept 7.5k m<sup>2</sup> has been let to strong and longterm tenants





### France: Sales above 2019

#### Coté Seine:

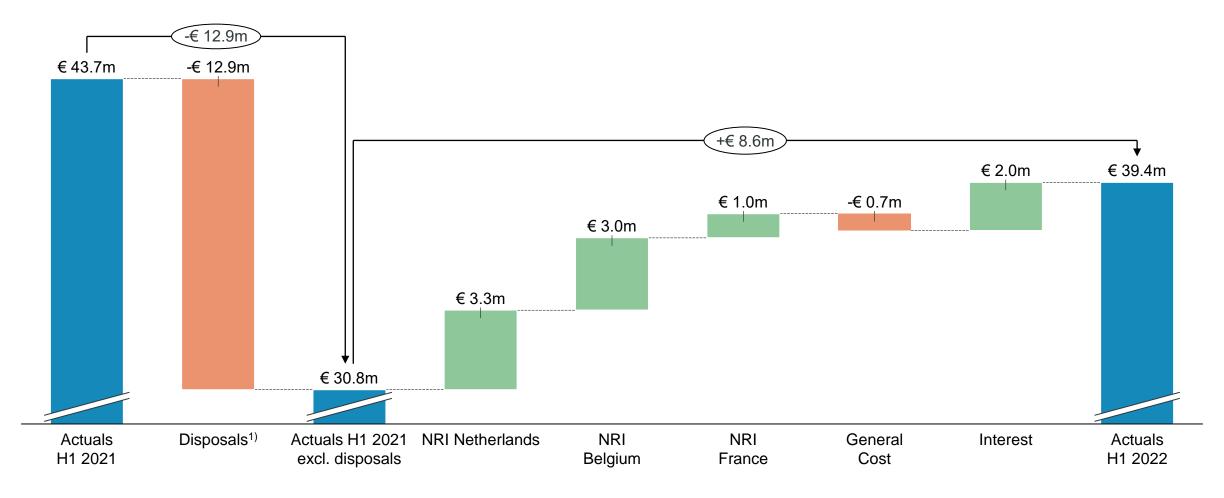
- May 2022: Footfall -11% vs. 2019, but Sales +6% vs. 2019
- Occupancy Q2 2022 95.3% vs. 93.4% in Q1 2022
- Store openings: Audio pour tous, Foot Korner, Optikal Distrikt (refurb) and Pitaya (F&B)
- Unit for Basic Fit under construction (> 1,500m2)
- New leases: Atol optician (10yrs, 70% above ERV), Basic Fit (9yrs, 68% above ERV) & Logik

#### Meriadeck:

- May 2022: Footfall -29% vs. 2019, but Sales +2% vs. 2019
- Occupancy Q2 2022 97.7% vs. 94.4% in Q1 2022
- Store openings: Auchan (full refurb), The Hemp concept, Ikea & Atol optician (extension incl. audio offer)
- F&B extension:
  - Construction works ongoing on schedule, with opening planned Q1 2023
  - Eight out of nine units are pre-let
- New leases: Starbucks, Trois par 3, Kiabi and Normal

### Direct result: impacted by disposals

Direct result (excl. disposals) improves following solid leasing results, inflation and less Covid-19 impact



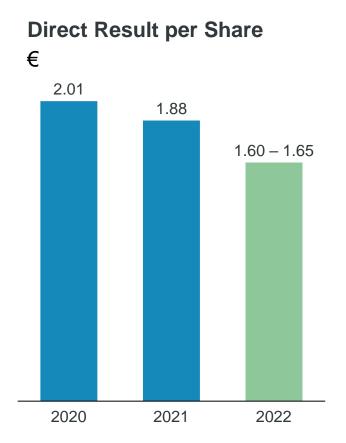


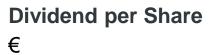
# **Cost efficiency**

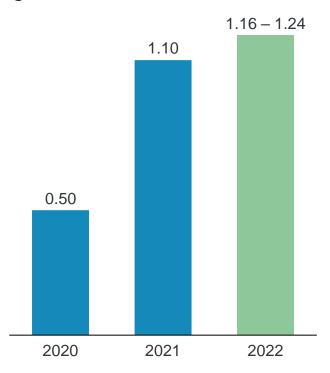
Cost Reduction Efforts	Status
Phase-out France	Closed French Head-office per January 2022, last two assets managed externally
Changing Headquarters	Starting 2023
Aligning staff with smaller asset base	Continuing to strive for optimal efficiency
LifeCentral phase 2 (growth phase) should result in lower cost ratio by realizing operational synergies	Exploring phase 2 of LifeCentral

### Outlook 2022

#### Outlook 2022 DRPS at € 1.60 - 1.65

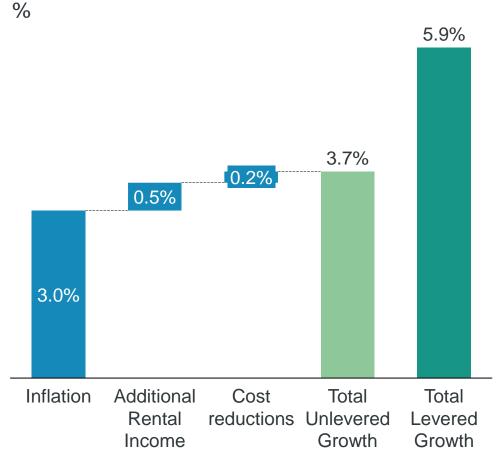






## DRPS Growth 2023 – 2026 Explained

### Expected annual DRPS Growth 2023 – 2026




- The growth 2023 2026 comes from multiple drivers
  - Leasing contracts indexed annually with inflation, we use 3.0% in our forecasts
  - Majority of package deals with negative MGR impact done in 2020 and 2021
  - Additional rental income of 0.5% comes from:
    - Like-for-like rents for Food, F&B and Leisure are expected to grow above inflation, partially offset by below inflation growth for Fashion
    - Assets in transformation have higher vacancy and more temporary contracts with lower rents, post completion limited vacancy and temps
    - Completed Full Service Centers are expected to generate higher rental growth than traditional shopping centers
- Our cost reduction program will continue post 2022
- Our LTV target of 35 40% brings the Levered Growth to 5.9%
- Potential additional growth drivers like acquisitions, planned extensions and residential developments are not yet taken into account

### **Table of contents**

- 1. Key Messages & Highlights 9M 2022 and recent developments
- 2. Results H1 2022
- 3. LifeCentral
- 4. Financing & Valuations
- 5. Management Agenda

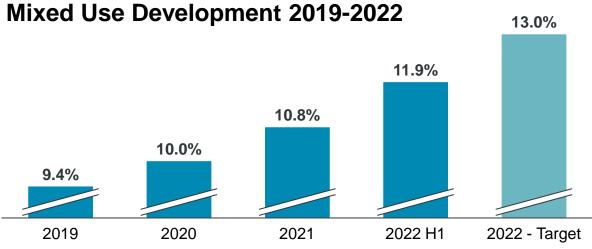
Appendices





## LifeCentral progress 2022 H1

- All transformations going according to plan and within budgets
- Construction works in Vier Meren started and first new unit delivered
- Pre-let City-Center Tilburg increased to 60% (vs. 36%) and Vier Meren to 70% (vs. 54%)
- The Point open in Presikhaaf and De Koperwiek
- Leasing ongoing for every.deli fresh food clusters in Sterrenburg and Cityplaza to further increase daily life offering
- Two assets now qualified as Full Service Centers and three to be delivered in H2



Wereldhave

# Presikhaaf: The first finalized Full Service Center

The new beating heart of the neighbourhood, attracting more visitors and a younger audience

#### **FSC Highlights**

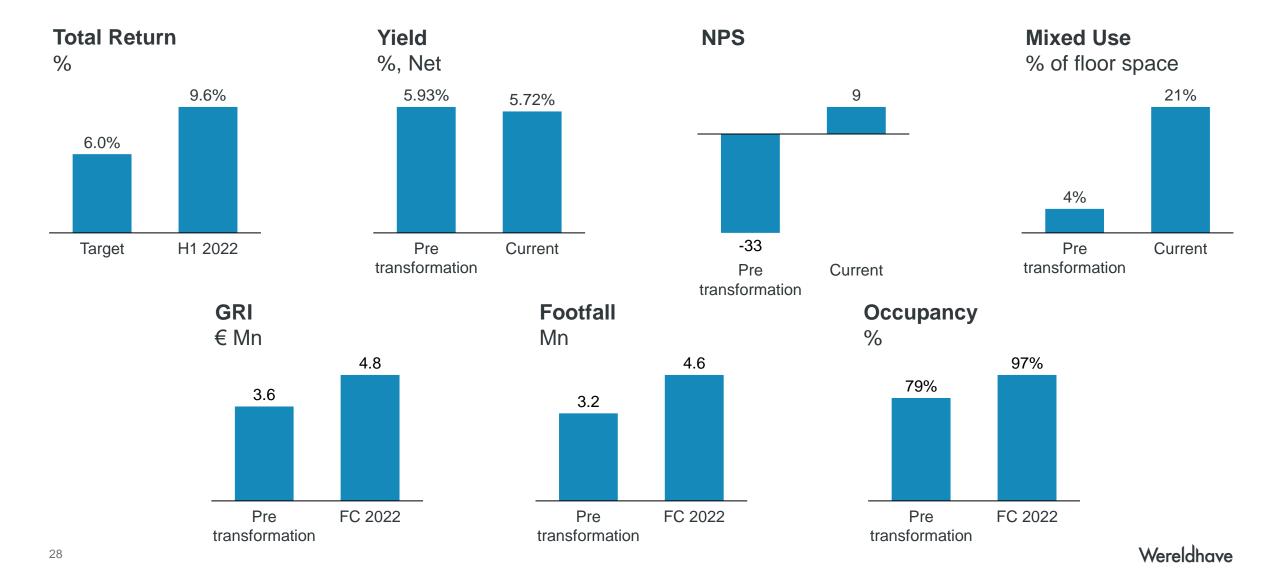
- Four supermarkets and Fresh street with butcher, fish, fruit & vegatebales, nuts & cheese
- Healthcare cluster with dentist, dietician, laser clinic, pharmacy and blood bank
- Basic Fit Gym (24/7)
- The Point, Connect, Play & Relax, Max Mobiel and Toilets

#### New tenants driven by transformation

- Basic Fit
- Sanquin
- Elis Laser Clinic
- Dentist
- Dietician




## FSC Presikhaaf is delivering on all key KPIs



## **FSC Transformation Ring Kortrijk**

Full refurbishment of exterior, creation of an exterior F&B area and opening of the center towards the outside


- Development works started Q2 2021 and expected to finish before the end of 2022
- Main items:
  - Full refurbishment of exterior facades
  - Creation of exterior F&B area, incl. multiple terraces
  - Creation of new KFC unit, incl. drive-in
  - Creation of new openings in the facades
- Next steps:
  - Parking renovation
  - Interior renovation
  - Roof renovation, incl. installation of solar panels
- So far all works are executed within budgets and no price increases are expected



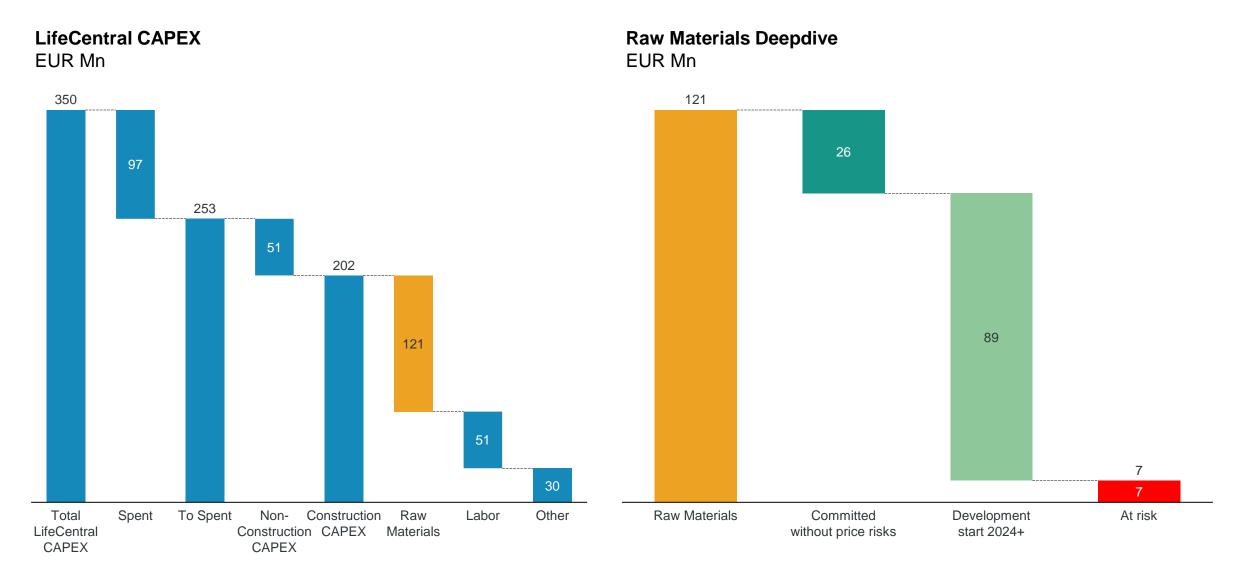
# **FSC Transformation Sterrenburg, Dordrecht**

Becoming a convenience-focused Full Service Center that perfectly fits the characteristics of the catchment area

- Construction works expected to finish Q4 2022
- Main items:
  - Extension traditional Jumbo supermarket (2,200 m²) to a Jumbo Foodmarket (4,500 m²)
    - Opened end of February, performing above expectation
  - New units for Lidl and Kruidvat (opening July 2022)
  - Additional Parking (delivery Q4 2022)
  - Fresh food cluster according to every.deli concept
  - Exterior and interior refurbishment
- Yield compression already above expectations
- All construction costs were fixed upfront so no budget over-run due to price increases

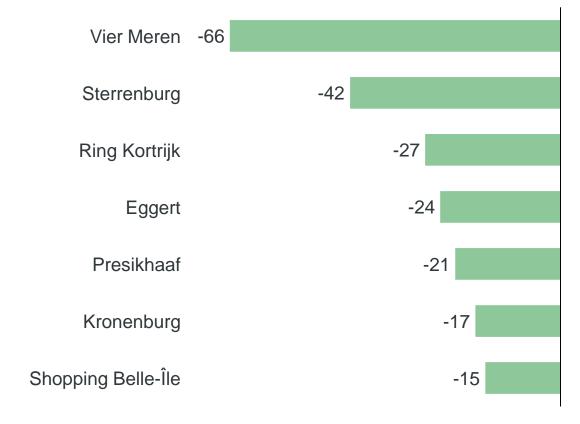



## Hardly impact Economic Situation on LifeCentral CAPEX



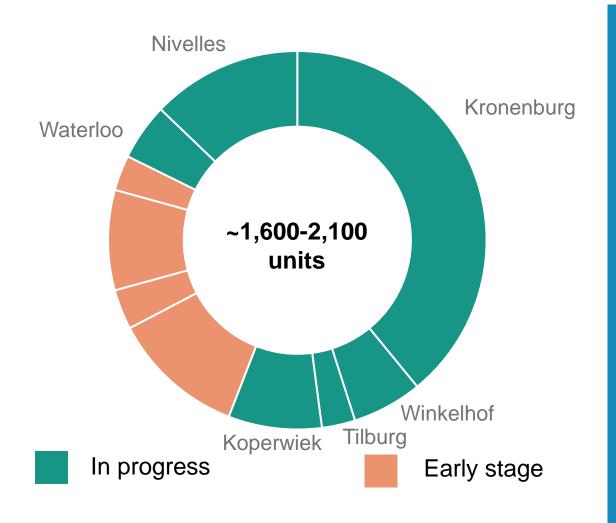
# Continued evidence for FSC yield compression

**Yield compression since start of FSC Transformation** bps





### Residential opportunity in our Benelux portfolio



#### Residential profit € 1.60-1.85/sh

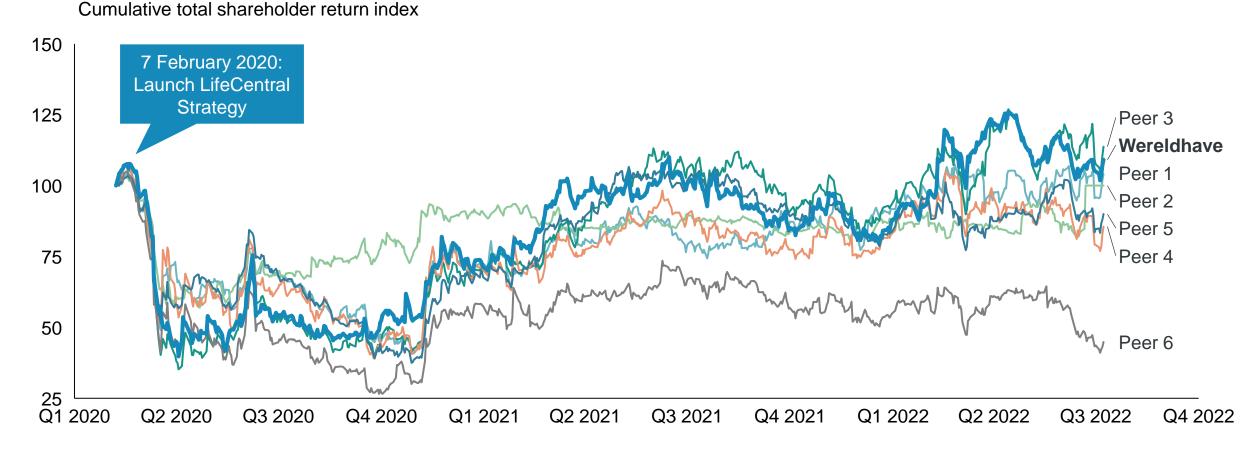
Our portfolio in the Benelux contains the opportunity to develop between 1,600 and 2,100 units on 10 locations. We expect +0.3% to +1.0% unlevered IRR impact on project level. We are active on this on several stages of obtaining zoning permits.

- Partnerships through LOIs signed:
  - **Kronenburg**: 600-700 units in partnership with Amvest
  - Winkelhof: ~100 units
  - Nivelles: ~230 units
  - Waterloo: ~80 units
- Ground rights sold:
  - Tilburg: ~150 units
- · Research started:
  - De Koperwiek: ~110-170 units

First gains are expected to come in 2022

## Strong relative performance since LifeCentral launch

Total Return



### **Table of contents**

- 1. Key Messages & Highlights 9M 2022 and recent developments
- 2. Results H1 2022
- 3. LifeCentral
- 4. Financing & Valuations
- 5. Management Agenda

Appendices

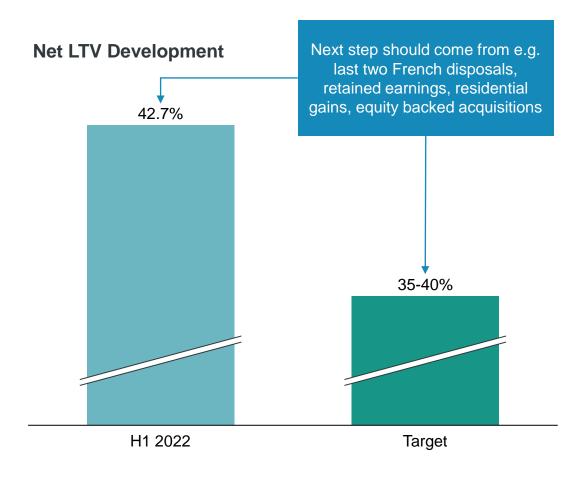


### Revaluations

### Valuations are stabilizing for our core portfolio

	Value (€ m)		Revaluation	Revaluation H1 2022		EPRA NIY (%)	
	FY 2021	H1 2022	€m	%	FY 2021	H1 2022	
Belgium	832	843	2.2	0.3%	5.7%	6.0%	
Netherlands	843	849	2.0	0.2%	6.5%	6.7%	
Core Portfolio	1,675	1,692	4.2	0.3%	6.1%	6.4%	
France	170	170	(0.7)	(0.4%)	4.6%	4.8%	
Offices Belgium	94	96	1.0	1.1%	6.4%	6.2%	
Total	1,939	1,958	4.5	0.2%	6.0%	6.2%	

# LTV Development



#### Why we target an LTV of 35-40%

- Improves our credit profile and provides sustainable access to credit
- Reduces our vulnerability to revaluations
- Allows for selective LifeCentral transformations and other investments in the portfolio
- Allows us to execute our dividend policy in a sustainable way
- Makes the company more attractive and accessible to a wider pool of institutional investors, thereby increasing liquidity of the share for all investors

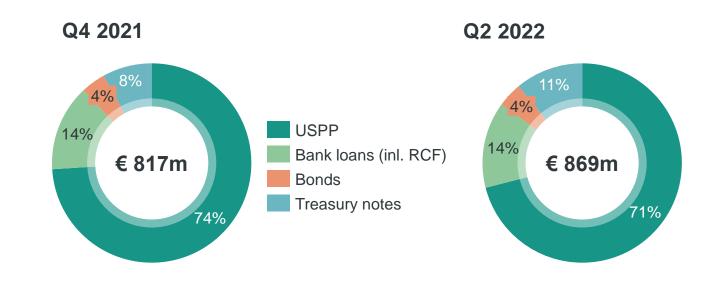
Wereldhave

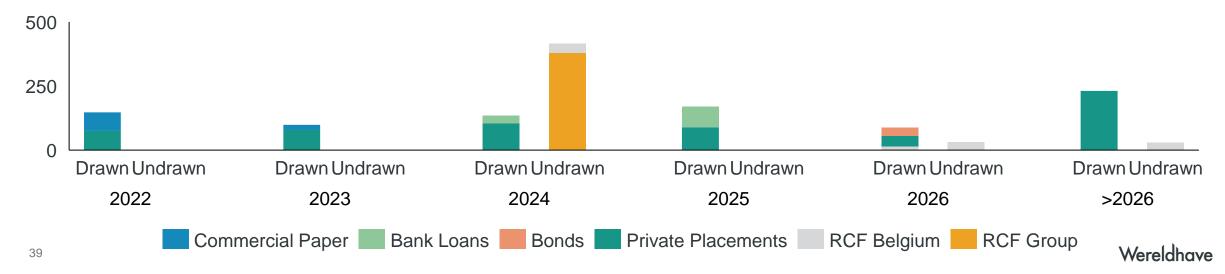
# **Debt Profile**

	Q4 2021	Q2 2022	Covenants	Comments	
Interest bearing debt¹) (€)	817m	869m		Debt increased following FSC capital expenditure and dividend payments	
Average cost of debt	2.3%	2.2%			
Undrawn committed (€)	525m	476m		Remaining LifeCentral spend: € 253Mn	
Cash position (€)	27m	28m			
Fixed vs floating debt	88% / 12%	84% / 16%			
Gross LTV <sup>2)</sup>	45.7%	47.6%	≤ 60%		
Net LTV	41.0%	42.7%		<ul> <li>Increased following dividend payments</li> </ul>	
ICR	5.8x	6.0x	>2.0x		
Solvency	53.8%	52.5%	>40%	Decreased following dividend payments	
Debt maturity (years)	3.8	3.2			

# **Debt Mix & Expiry Profile**

 In July 2022, refinancing of € 80Mn bank loans from a Belgian bank, originally maturing in 2023, was agreed, with an average term of four years





# **Table of contents**

- 1. Key Messages & Highlights 9M 2022 and recent developments
- 2. Results H1 2022
- 3. LifeCentral
- 4. Financing & Valuations
- 5. Management Agenda

Appendices



# Time for new ambitions

Focus on	Target 2022-2024	Current Status
Focus on earnings & dividend growth	4-6% CAGR as of 2023	Earnings growth as of 2023
Focus on Total Return	Exceed 8% annualized Total Return (Levered)	H1 2022 >8% levered total return
Successful FSC transformation	Transformed 9 assets to FSC and started 4 additional transformations	On track
ESG	Maintain GRESB 5 star rating	On track
NPS	Increase NPS to 31	H1 2022 NPS 24
Phase out France	Dispose last two French assets	On track
Last phase of balance sheet de-risking	Reduce LTV to 35-40%	Last steps to be taken, will be reached after French disposals

# **Table of contents**

- 1. Key Messages & Highlights 9M 2022 and recent developments
- 2. Results
- 3. LifeCentral
- 4. Financing & Valuations
- 5. Management Agenda

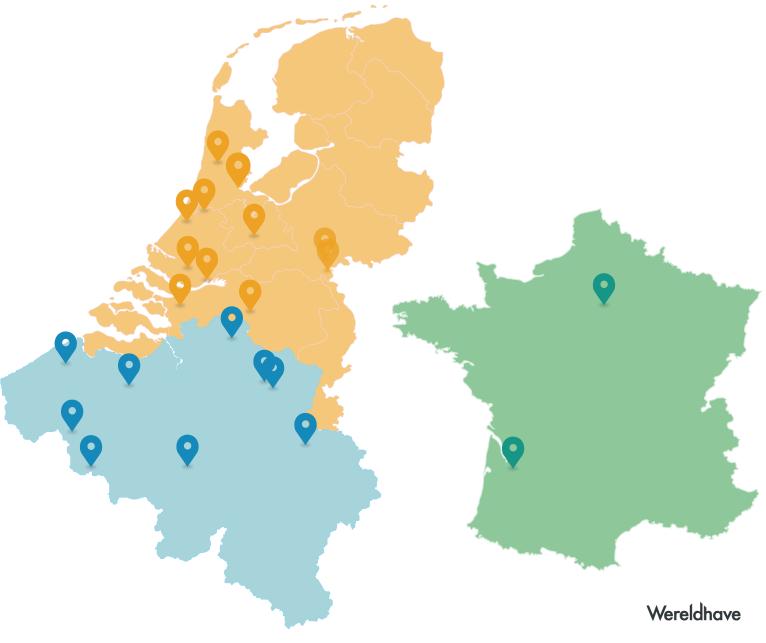
**Appendices** 



# Introduction

### **Company Profile June 2022**

Key Facts	
Number of retail assets	22
Average size	27,300 m²
Number of shopping center visitors (H1 2022)	40.6 m
Net loan-to-value ratio	42.7 %
Occupancy shopping centers	95.9 %
EPRA NIY shopping centers	6.2 %
WALT <sup>1)</sup>	5.2 years
Development pipeline <sup>2)</sup>	€82 m



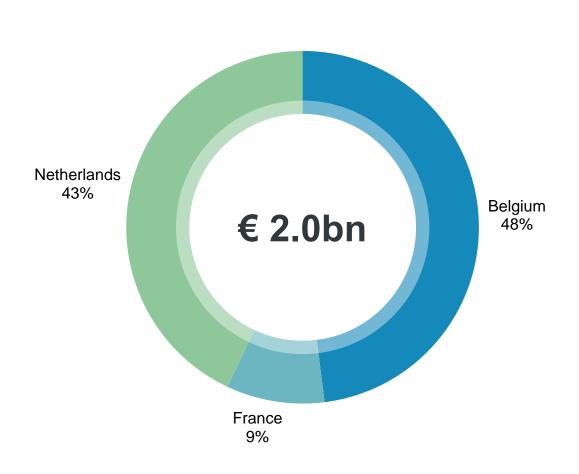
<sup>1)</sup> Lease end date of shopping centers. Indefinite contracts counted as 1 year lease term

<sup>43 2)</sup> Future capex of total committed projects (excl. France)

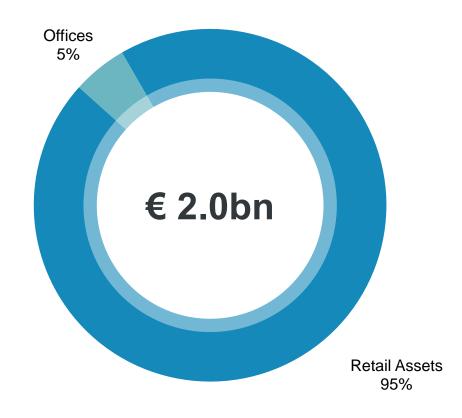
# Introduction

### **Company Profile June 2022**

#### Portfolio Breakdown by value



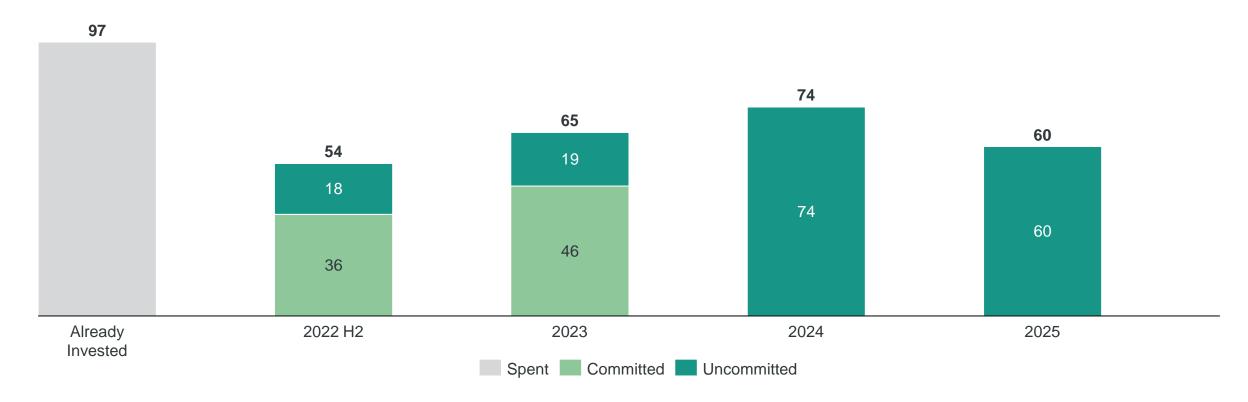
#### Portfolio Breakdown by value



# LifeCentral CAPEX

Total LifeCentral investments¹) in NL and BE, excl. FR € m, 2022-2025

Investments only done in NL & BE assets with IRRs above threshold of 6.0%



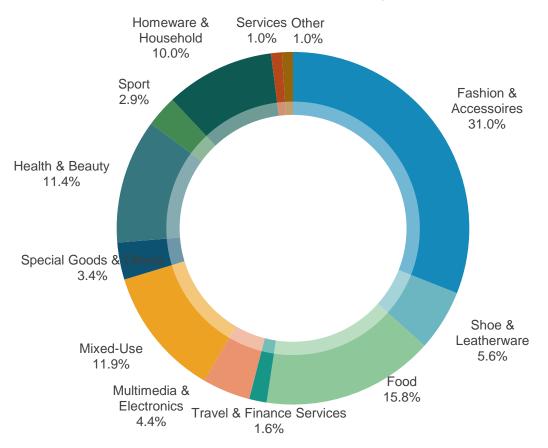
# **Current LifeCentral Transformation projects (H1 2022)**

(In € m)	Total Investment	Actual Costs to date	Estimated capex 2022	> 2022 Estimate to Complete	Unlevered IRR	Pre-let Rate	Planned Delivery
City-Center Tilburg	18	8	10	-	7%	60%	2022
Sterrenburg	24	11	10	3	6%	97%	2022
Ring Kortrijk	12	8	4	-	7%	n.a.	2022
Vier Meren	31	4	5	21	7%	70%	2023
De Koperwiek	16	2	6	9	7%	16%	2023
Kronenburg	15	1	1	13	6%	85%	2023
Total committed <sup>1)</sup>	116	34	36	46			

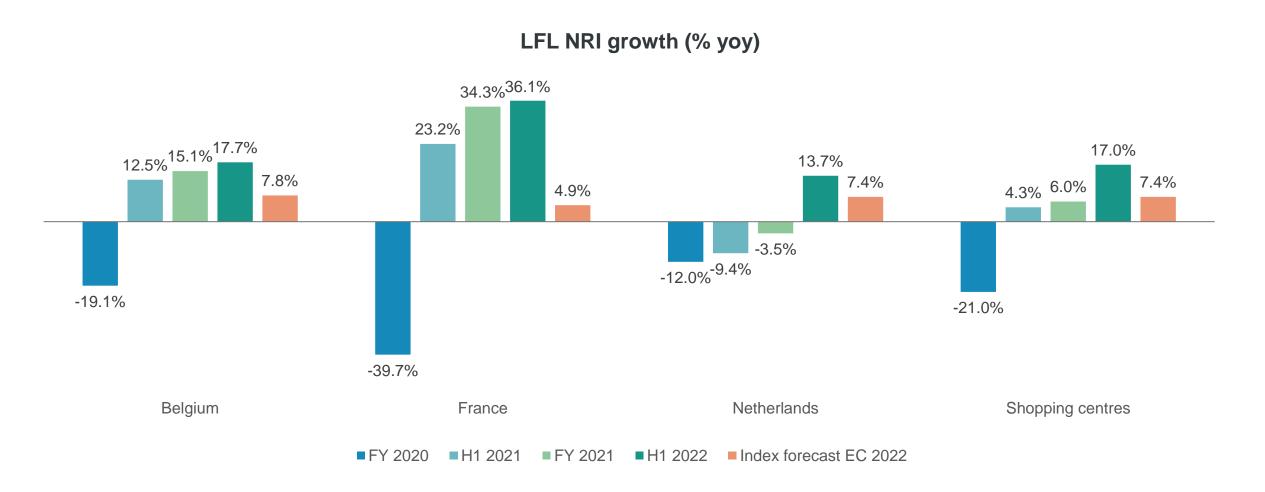
# Tenant mix H1 2022

Top 10 Tenants	% of annualized rent
Ahold Delhaize	5.6 %
C&A	2.8 %
A.S. Watson Group	2.7 %
Carrefour	2.1 %
HEMA	2.0 %
Mirage Retail Group (Blokker)	1.9 %
Jumbo	1.9 %
H&M Group	1.8 %
Bestseller	1.5 %
Ceconomy	1.3 %

### **Contract rent by category**

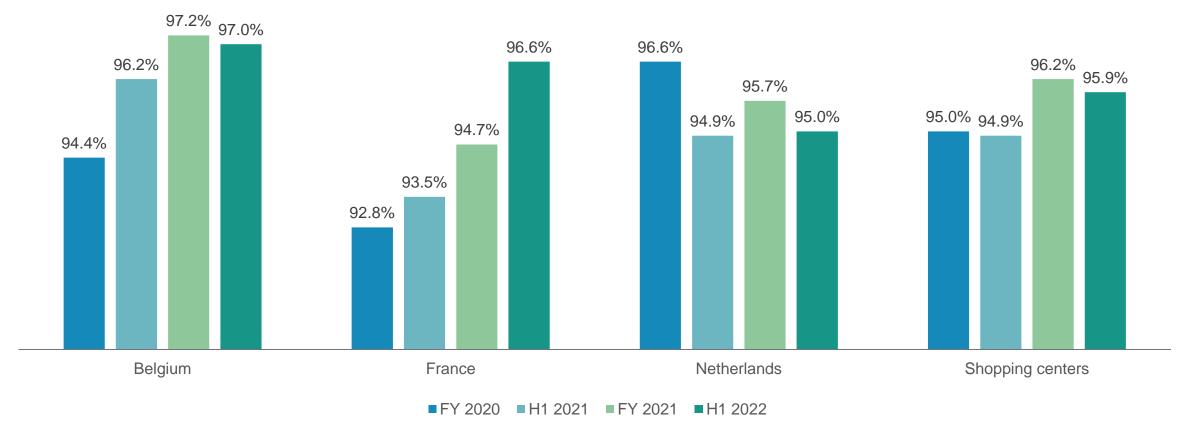


# Like-for-like NRI growth



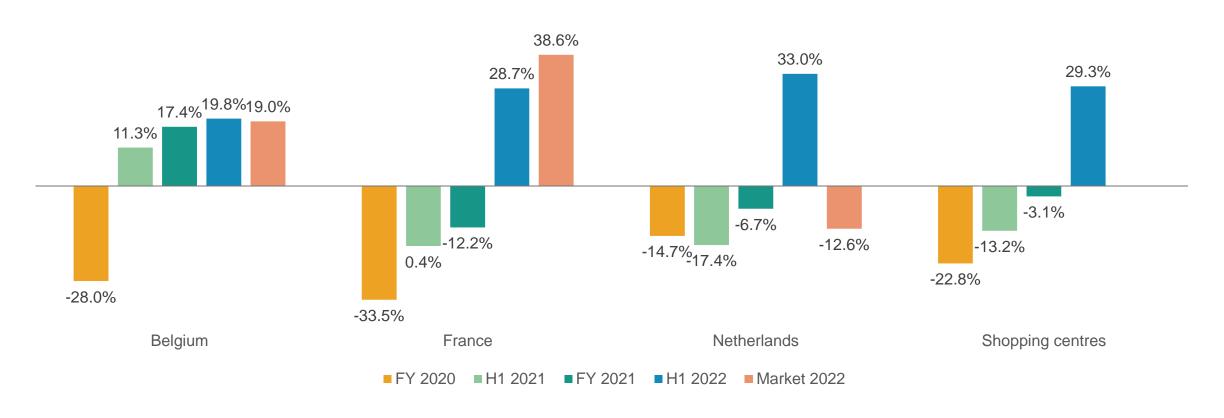
# **Occupancy rates**

### **EPRA Occupancy rate Shopping Centers**



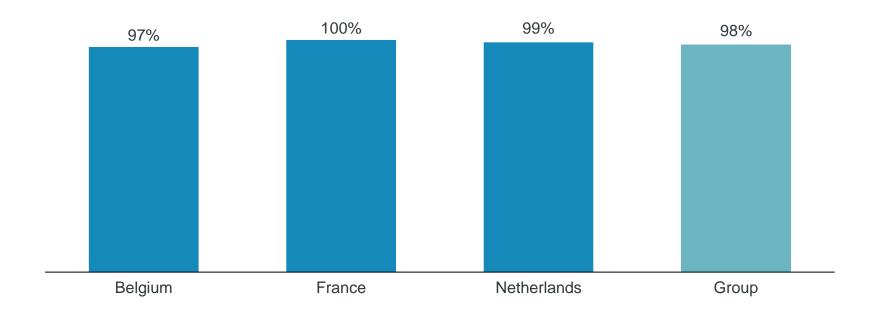
### **Footfall**

#### Change in visitors versus the same period previous year (%)



# **Strong rent collection**

#### Rent collection rates 9M 2022<sup>1)</sup>



<sup>1)</sup> Collection rate of invoiced rents adjusted for tenant arrangements

### **ESG** initiatives first half 2022





# ECOdays Belgium:

After the success in 2021, a Spring edition was organized in all Belgian centers in the first half of 2022, with tenants and visitors.

### Cityplaza, Kronenburg:

Our tenants increasingly need new employees to staff their stores. To help them recruit employees, we coorganized a job fair in our Kronenburg center and created a digital job board for our Cityplaza center



#### Sterrenburg:

10 tenants participated in the "Prokkelstage". The goal of "Prokkelstages" is to learn how people with disabilities can integrate in the workplace.

## **ESG** initiatives first half 2022



#### Belle Ile:

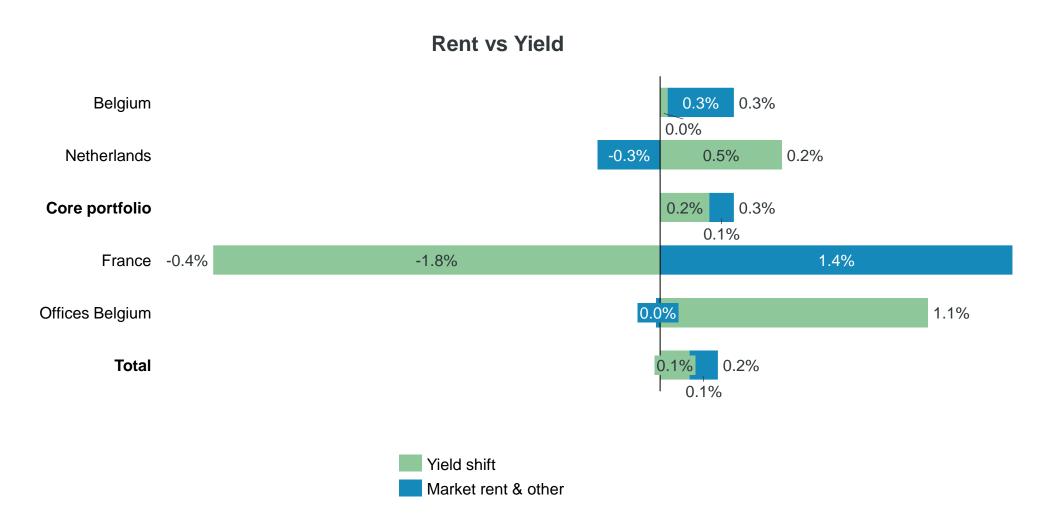
Our center in Belle-Ile installed a hop installation above the skylights. The idea is that when fully grown it provides shading in the Summer, and hop in Autumn, which can be used to brew beer locally in Winter, and then again provide shading in Summer.



#### **Nivelles:**

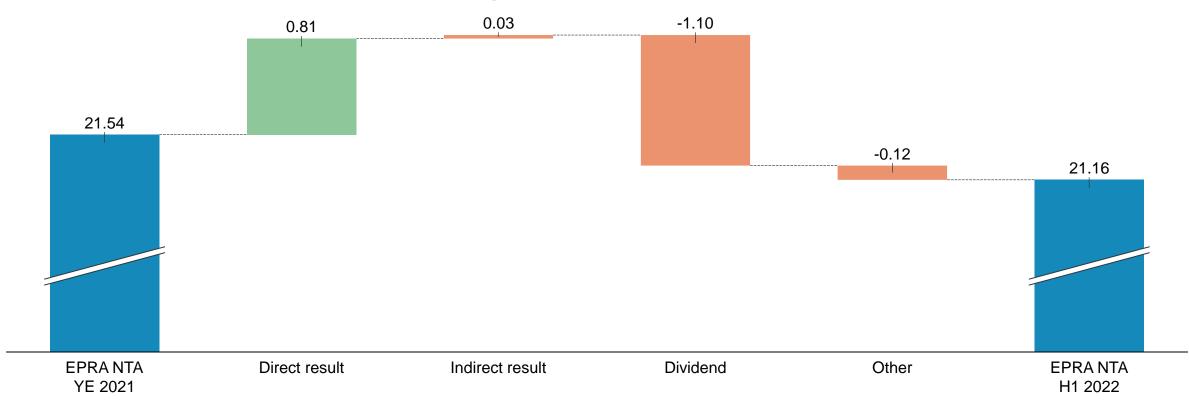
A 150 m2 outdoor vegetable garden was created during the ECO days in May 2022. The idea is to educate people on food production.

### **Breakdown of Valuation Results H1 2022**

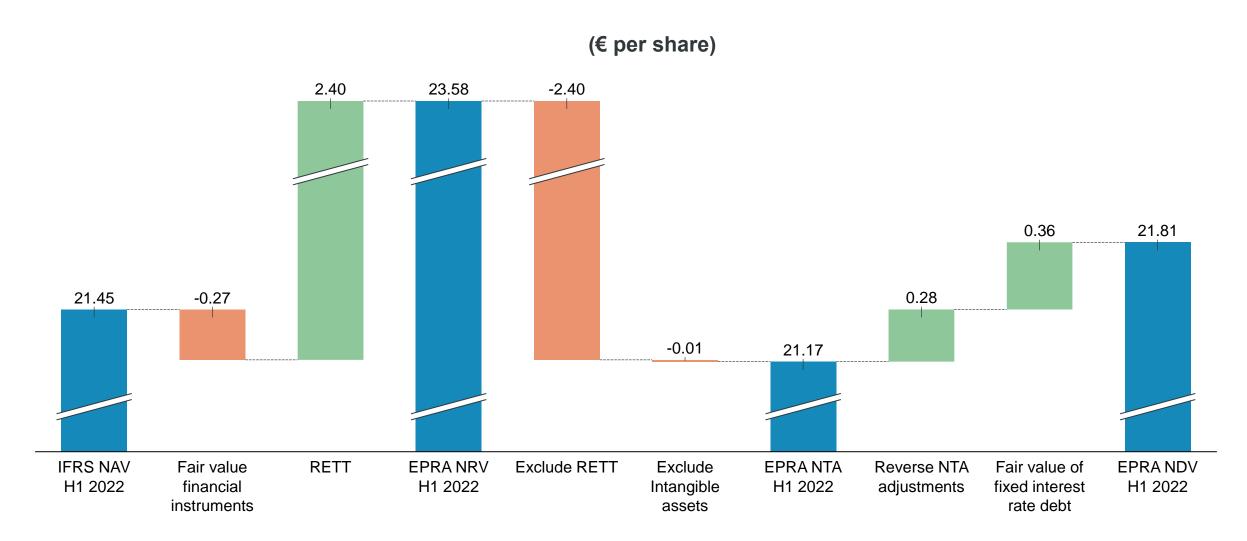


# **EPRANTA**

### EPRA NTA Bridge: YE 2021 to H1 2022 (€ per share)



### Reconciliation of EPRA Value metrics H1 2022



## **Dutch Government's Tax Plan 2023**

- In September 2022, Dutch Government announced to exclude direct investments in real estate from the Fiscal Investment Institutions (in Dutch 'FBI') regime as from 1 January 2024
- Consequently, Wereldhave's taxable result would be subject to 25.8% CIT (currently 0%)
- Details are yet unclear, we indicatively assess potential annual impact on Company's CIT charge between € 3 and € 4 million (which reflects -5% on 2022 EPRA EPS outlook)
- Wereldhave participates in constructive discussions with Dutch Government, to better understand and to avoid adverse implications for Dutch listed real estate sector
- Similar proposal was announced by Dutch Government in 2017 but eventually withdrawn in 2018